LAKSHMIPAT SINGHANIA ACADEMY

OPEN BOOK PROJECT

SESSION: 2024 - 2025

TERM: 2

CLASS - V

THEME: NEWSPAPER

- ♣ All projects to be done in school.
- Instructions given by each subject teacher to be read carefully.
- Only research work required for the projects to be done at home.
- ♣ No written work to be done at home for the projects.
- Materials required for the projects to be brought by the group members.
- ♣ All group members must participate actively in the execution of the projects.

FULL MARKS: 20

ENGLISH

<u>INSTRUCTIONS</u>

- Use a white chart paper, old newspapers and light coloured fabriano sheets for your project.
- Refer to the internet for extra information, but write the matter in your own words.
- Include suitable pictures/ drawings to make your project appealing.

THEME: NEWSPAPER

LEARNING OBJECTIVES:

CLASS: V

After the completion of the project, students will be able to:

- learn how to create a newspaper
- collate their ideas and write a newspaper article as well as a book review
- know more about famous writers
- · augment their imaginative and writing skills
- enhance their creative and artistic skills



Newspapers carry the news of the world. It is one of the most effective means for individuals to stay connected with the rest of the world. Reading newspaper makes a good habit and keeps people well informed.

Won't it be fun if you could create your own newspaper?

WHAT YOU NEED TO DO:

The class will be divided into 6 groups. Each group will do the project as given below.

<u>Design your own newspaper</u>. Your newspaper will be an exclusive edition primarily dedicated to encourage a reading culture among the young learners as well as to enrich their vocabulary.

Make sure your newspaper has the following elements:

- 1) a <u>suitable name</u>, along with the <u>day</u>, <u>date and place</u> mentioned
- 2) an article on the benefits of reading
- 3) a book review
- 4) guotes by famous authors and poets
- 5) a Creative Corner

Article on the benefits of reading –

Write a newspaper article in about 80-100 words on why you should read books every day.

• Book Review -

Write a book review on the recommended reader, Malgudi Adventures.

Your book review must include the following points:

- Mention the name of the book and its author.
- Write a brief summary of the story in about 75-80 words.
- Would you recommend this book to others? If yes/no, then why so?
- Draw/ stick suitable illustrations based on the story.

Quotes by famous authors and poets –

- Write quotes by any 4 famous writers.
- Stick pictures of these writers. You may also stick/ draw pictures of their works.

Creative Corner –

This section is mainly based on English vocabulary.

You must include 3 examples of <u>any one</u> of the following. Also, draw relevant illustrations:

- Idioms and their meanings
- Riddles along with answers
- Picture puzzle based on compound words
- Words to describe different kinds of emotions

Be creative and original while you design your own newspaper!

LEARNING OUTCOME

At the end of the project, students will be able to design their own newspaper and include all the necessary elements. They will understand the importance of reading books as well as apply their critical thinking and creative writing skills while designing the newspaper.

RUBRIC

CATEGORY	4	3	2	1
Content – Accuracy and Research	All necessary elements have been included in the newspaper. The newspaper reflects exhaustive research work.	The newspaper meets the requirement partially and reflects considerable research work.	The newspaper somehow meets the requirement. Students have not been able to present the writing matter in a cohesive manner.	The newspaper lacks necessary details and fails to match up to the requirements.
Writing Skill– vocabulary, grammar and spellings	The writing matter is really easy to read with good use of vocabulary and almost negligible grammatical and spelling errors.	The writing matter is quite easy to read with more or less good use of vocabulary and few grammatical and spelling errors.	The writing matter is not very easy to read with limited use of vocabulary and quite a few grammatical and spelling errors.	The writing matter is not easy to read at all with extremely limited use of vocabulary and plenty of grammatical and spelling errors.
Creativity and Originality	Displays a large amount of creative and critical thinking.	Shows a good amount of creative and critical thinking.	Shows limited amount of creative and critical thinking.	Displays a lack of creative and critical thinking.
Overall Presentation	Exceptionally neat in presentation and the layout of project is remarkably done.	Neatly presented and the layout of the project is more or less fine.	Somewhat neat in overall presentation and in the layout of the project.	Untidy presentation and lacks a proper layout of the project.
Individual Contribution	Participated actively in the project. Worked in harmony with all members.	Participated actively in the project. But, at times, did not follow the suggestions of other members.	Participated in the project but not wholeheartedly. Had minor disagreements with other team members.	Did not participate actively in the project. Failed to work harmoniously with others.

Name......Sec.....Roll No......Class-V/UT_3/HINDI(2ND LANGUAGE)/2024-25

Class-V Subject-Hindi 2nd Language

TOPIC- समाचार पत्र

FM=20

उद्देश्य (Objectives)

- कल्पनाशीलता का विकास
- रचनात्मकता का विकास
- भाषा शैली का विकास
- व्यावहारिक ज्ञान का विकास
- भाषिक क्षमता और वैचारिक क्षमता का विकास
- समाचार के उज्ज्वल व गौरवशाली अतीत से परिचय
- समाचार की प्रक्रिया और महत्त्व से परिचय
- विद्यार्थी भारतीय समाचार पत्रों के इतिहास, महत्त्व, विविध परिप्रेक्षों से परिचित होंगे
- वर्तमान समय में समाचार पत्रों की महत्ता एवं प्रक्रिया को समझने में



 आज की दुनिया में, बिना अख़बार के जीवन की कल्पना करना लगभग असंभव है। यह हर सुबह ज़्यादातर लोगों के लिए सूचना का प्राथमिक स्रोत है। यह न केवल हमें वैश्विक समाचारों से अपडेट रखता है, बल्कि यह हमारे समुदाय और दुनिया भर में क्या हो रहा है, इसकी Name......Sec......Roll No......Class-V/UT_3/HINDI(2ND LANGUAGE)/2024-25

जानकारी भी देता है। इसके महत्त्व को ध्यान में रखते हुए, अपनी खोजों के आधार पर विद्यार्थी इस परियोजना कार्य को पूर्ण करेंगे।

परियोजना कार्य से संबन्धित सामान्य निर्देश - (साम्हिक कार्य)

- ✓ परियोजना के लिए आवश्यकतान्सार चार्ट पेपर अथवा A4 साइज पन्नों का इस्तेमाल करें।
 - अ) अपनी खोजों के आधार पर 'एल.एस.ए. समाचार पत्र का निर्माण करें एवं उससे विद्यार्थियों को होने वाले लाभ लिखें।(कोई चार)
 - ब) अंतर्राष्ट्रीय, राष्ट्रीय, खेल, मौसम आदि समाचार का वाचन

अ 'एल एस ए समाचार पत्र' निर्माण में निम्नलिखित बिंदुओं का समावेश अवश्य हो -

- क) विद्यार्थी हमारे विद्यालय पर आधारित अपना एक समाचार पत्र बनाएँगे और उसको एक नाम देंगे।
- ख) अपने समाचार पत्र के लिए एक आकर्षक नारा तैयार करेंगे।
- ग) विदयार्थी समाचार पत्र में विविध चित्रों का प्रयोग करेंगे।
- घ) समाचार पत्र में विद्यालय से संबन्धित-शिक्षा, स्वास्थ्य, कहानी,कविता, प्रार्थना सभा, समयान्सार आने वाले पर्व, वर्ग पहेली, आदि का समावेश अवश्य हो।
- ङ) प्रस्त्ति एवं भाषा पर विशेष ध्यान दें।
 - ब) प्रस्तुति- समाचार वाचक की भूमिका में अंतर्राष्ट्रीय, राष्ट्रीय, खेल, मौसम आदि समाचार का वाचन (समाचार वाचन करते समय निम्नलिखित बातों का अवश्य ध्यान रखें)
 - > वेशभूषा
 - > उच्चारण
 - सरल, स्पष्ट एवं सुबोध भाषा

LEARNING OUTCOMES (अधिगम प्रतिफल)

इस परियोजना कार्य के माध्यम से विद्यार्थी भारतीय समाचार पत्रों के इतिहास एवं महत्त्व से परिचित हुए, उनके संरक्षण के प्रति जागरूक हुए, समाचार पत्रों की महत्ता एवं प्रक्रिया को समझने में, मानव एवं देश के विकास के लिए समाचार पत्र की आवश्यकता तथा निर्माण की कला को सीखने में सक्षम हुए।

RUBRICS FOR CLASS 5 HINDI PROJECT(UT_3)

मानदंड	4	3	2	1
विषय-वस्तु का प्रभावी	विषय सामाग्री से	एक या दो	कुछ तथ्य	प्रयुक्त लेखों में
और सृजनात्मक वर्णन	जुड़े तथ्यों पर गहरा	तथ्यात्मक त्रुटियों	विषयानुरूप हैं पर	विषय सामाग्री
	शोध और लेख में	के अलावा अधिकांश	तीन से अधिक	स्पष्ट नहीं है।
	सटीक एवं	तथ्य सही एवं	त्रुटियाँ पाई गई हैं।	
	विषयानुरूप वर्णन	विषयानुरूप हैं।		
	है।			
कलात्मक क्षमता एवं	परियोजना के विषय	परियोजना के	परियोजना के विषय	परियोजना के विषय
चित्र संकलन	की प्रभावी	विषय की प्रभावी	की प्रभावी	की प्रभावी
	अभिव्यक्ति के लिए	अभिव्यक्ति के	अभिव्यक्ति के लिए	अभिव्यक्ति के लिए
	रंगों साजसज्जा -	लिए रंगों साज-	रंगों साजसज्जा -	रंगों साजसज्जा -
	की सामग्री,	सज्जा की सामग्री	की सामग्री,	की सामग्री,
	तस्वीरों का अच्छा	, तस्वीरों का कुछ	तस्वीरों का कम	तस्वीरों का उपयोग
	उपयोग।	उपयोग।	उपयोग।	नहीं किया गया।
भाषा का प्रयोग	प्रस्तुतीकरण में	प्रस्तुतीकरण में	प्रस्तुतीकरण में	प्रस्तुतीकरण में
	वाक्य-विन्यास,	वाक्य-विन्यास,	वाक्य-विन्यास,	वाक्य-विन्यास,
	वर्ण—विन्यास एवं	वर्ण—विन्यास एवं	वर्ण—विन्यास एवं	वर्ण—विन्यास एवं
	विराम चिहन संबंधी	विराम चिहन संबंधी	विराम चिह्न संबंधी	विराम चिहन संबंधी
	त्रुटियाँ न होना।	कुछ ही त्रुटियाँ का	त्रुटियाँ के कारण	त्रुटियाँ के कारण
	सहज एवं बोधगम्य	होना।	भाषा की उपयुक्तता	विषयानुसार भाषा
	भाषा का उपयुक्त		का अभाव पाया	का प्रयोग न हो
	प्रयोग।		जाना।	पाना।

व्यक्तिगत स्तर पर	व्यक्तिगत स्तर	व्यक्तिगत स्तर	व्यक्तिगत स्तर	व्यक्तिगत स्तर
दिशा निर्देशों का	पर दिशा निर्देशों का	पर अधिकांश	पर बहुत कम दिशा	पर दिशा निर्देशों का
पालन/ समयनिष्ठता	कड़ाई से पालन एवं	निर्देशों का पालन	निर्देशों का पालन	पालन एवं
	समयानुसार कार्य	एवं समयानुसार	एवं अतिरिक्त	समयानुसार कार्य
	सम्पन्न होना ।	कार्य सम्पन्न होना।	समय देने के	सम्पन्न न हो पाना।
			पश्चात कार्य	
			सम्पन्न होना।	
समग्र प्रस्तुति	परियोजना का	परियोजना का	परियोजना की	समग्र प्रस्तुति को
	समग्र प्रभाव रोचक	समग्र प्रभाव ध्यान	समग्र प्रस्तुति को	रोचक बनाने के
	और आकर्षक।	आकर्षण के लिए	आकर्षक बनाने के	लिए विद्यार्थी ने
		पर्याप्त।	लिए कुछ ही प्रयास	किसी प्रकार का
			किया गया।	प्रयास नहीं किया।

CLASS: V

SUBJECT: Bengali 2nd Language FULL MARKS: 20

Newspaper Making

পরিযোজনা কার্যের উদ্দেশ্যঃ

ভারতীয় ইতিহাস ও ঐতিহ্যকে জানা

- > বাংলাভাষার পরিচিতি
- > গণমাধ্যম ও তার নানা অজানা দিকের সাথে পরিচিতি
- সৃজনশীলতার বিকাশ
- ভাষাশৈলীর বিকাশ
- ব্যবহারিক প্রয়োগক্ষমতার বৃদ্ধি
- ভাষার ব্যবহার ও বিচারশক্তির বিকাশ

গণমাধ্যম হচ্ছে সংগৃহীত সকল ধরনের মাধ্যম, যা গণযোগাযোগ কার্যক্রমে ব্যবহৃত হয়ে থাকে। সম্প্রচার মাধ্যম যা ইলেক্ট্রনিক মিডিয়া নামে পরিচিত, বৈদ্যুতিক যন্ত্রপাতির সাহায্যে তাদের তথ্যাবলী প্রেরণ করে। এর মধ্যে অন্যতম হল সংবাদপত্র। প্রতি দিনের বাংলা সংবাদপত্রের পাতায় আন্তর্জাতিক ও জাতীয় সংবাদের পাশাপাশি থাকে সম্পাদকীয়, খেলার পাতা, বিনোদনের পাতা, সাম্প্রতিক কোন ঘটনা, নানা অজানা তথ্য। এছাড়াও থাকে নানা গল্প, কবিতা, খেলা, ধাঁধা, বিজ্ঞাপন ইত্যাদি। সপ্তাহের নানা বিশেষ দিনে কিছু অতিরিক্ত সংবাদপত্রের পুস্তিকাও বিতরণ করা হয়।

বাংলা পরিযোজনা কার্যের অংশ হিসাবে বাংলা সংবাদপত্রের রবিবারের পাতা নির্মাণ করতে হবে।

- ১। একটি কার্ডবোর্ডের বাংলা সংবাদপত্রের রবিবারের পাতা নির্মাণ করবে যাতে থাকবে দুই থেকে তিনটি পাতা।
- ২। নিজের সংবাদপত্রের নামকরণের পাশাপাশি তাকে সাজিয়ে তোলার জন্য গল্প, কবিতা, বিনোদনের সংবাদ, ফ্যাশন সম্পর্কিত তথ্য, স্বাস্থ্য, শ্রেনিবদ্ধ বিজ্ঞাপনের ব্যবহার করা যেতে পারে।
- ৩। একটি বাংলা শব্দছক নির্মাণ করবে ও পরিশেষে তার সমাধান উল্লেখ করবে।
- ৪। শ্রেনিকক্ষে প্রতি দলের দুইজন করে সদস্য সংবাদ পরিবেশন করবে(নির্দিষ্ট পোশাক সহ)।
- ৫। উপযুক্ত শিরোনাম, প্রচছদ ও ছবির ব্যবহার

কার্যের কাঙ্খিত ফলাফলঃ

পরিযোজনা কার্যের দ্বারা শিক্ষার্থীরা ভারতের গণমাধ্যমের ঐতিহ্য ও তার প্রাচীন ইতিহাস সম্পর্কে পরিচিত হতে পারবে। ঐতিহ্য ও ইতিহাসকে জানার পাশাপাশি বাংলা সাহিত্যে তার প্রভাব সম্পর্কে অবহিত হবে। এছাড়াও ভারতীয় নাগরিকদের দায়িত্ব, কর্তব্যপালনের বিষয়ে আরও বেশি সচেতন হবে। বাংলা ভাষার বোধ আরও পরিশীলিত হবে।

RUBRICS

মানদণ্ড	4	3	2	1
বিষয়বস্তুর কার্যকরী ও সৃজনশীল বর্ণনা	পুস্তিকাতে বিষয়বস্তুর সাথে সম্পর্কিত তথ্য এবং সঠিক ও প্রাসঙ্গিক বর্ণনার উপর গভীর গবেষণা রয়েছে।	একটি বা দুটি বাস্তবিক ক্রটি ছাড়া, বেশিরভাগ তথ্যই সঠিক এবং প্রাসঙ্গিক।	কিছু তথ্য প্রাসঙ্গিক কিন্তু তিনটির বেশি ক্রটি পাওয়া গেছে।	ব্যবহৃত নিবন্ধগুলির বিষয়বস্তু স্পষ্ট নয়।
শৈল্পিক ক্ষমতা এবং চিত্র সংগ্রহ	প্রকল্পের থিমের কার্যকরী প্রকাশের জন্য রং, প্রপস, ফটোগ্রাফের ভালো ব্যবহার।	প্রকল্পের থিমের কার্যকরী প্রকাশের জন্য রঙ, প্রপস, ফটোগ্রাফের কিছু ব্যবহার	প্রজেক্টের থিমের কার্যকরী প্রকাশের জন্য রং, প্রপস এবং ছবির ন্যূনতম ব্যবহার	প্রকল্পের থিমের কার্যকরী প্রকাশের জন্য রং, প্রপস, ফটোগ্রাফ ব্যবহার করা হয়নি।
ভাষার ব্যবহার	উপস্থাপনায় সিনট্যাক্স, বানান এবং বিরামচিহ্নের ক্রটির অনুপস্থিতি। সহজ ও বোধগম্য ভাষার যথাযথ ব্যবহার।	উপস্থাপনায় সিনট্যাক্স, বানান এবং বিরাম চিহ্ন সম্পর্কিত কয়েকটি ক্রটি রয়েছে।	উপস্থাপনায় সিনট্যাক্স, বানান এবং বিরাম চিহ্ন সম্পর্কিত ক্রুটির কারণে ভাষার উপযুক্ততার অভাব খুঁজে পাওয়া।	উপস্থাপনায় বাক্য গঠন, বানান ও বিরাম চিহ্ন সংক্রাস্ত ক্রটির কারণে বিষয় অনুযায়ী ভাষা ব্যবহার করা যায়নি।
নির্দেশিকা / সময়ানুবর্তিতা মেনে চলা	নির্দেশিকাগুলি কঠোরভাবে অনুসরণ করা এবং সময়মতো কাজ শেষ করা।	বেশিরভাগ নির্দেশনা অনুসরণ করে এবং সময়মতো কাজ শেষ করে।	খুব কম নির্দেশিকা অনুসরণ এবং অতিরিক্ত সময় দেওয়ার পরে কাজ শেষ করা।	নির্দেশিকা অনুসরণ না করা এবং সময়মতো কাজ সম্পূর্ণ করা।
সামগ্রিক উপস্থাপনা	প্রকল্পের সামগ্রিক প্রভাব আকর্ষণীয় এবং মনোগ্রাহী	প্রকল্পের সামগ্রিক প্রভাব মনোযোগ আকর্ষণ করার জন্য যথেষ্ট।	প্রকল্পের সামগ্রিক উপস্থাপনা আকর্ষণীয় করার জন্য সামান্য প্রচেষ্টা করা হয়েছিল।	সার্বিক উপস্থাপনাকে আকর্ষণীয় করে তোলার কোনো চেস্টাই দেখা যায়নি।

MATHEMATICS

Class – V F.M. 20

<u>NEWSPAPER</u>

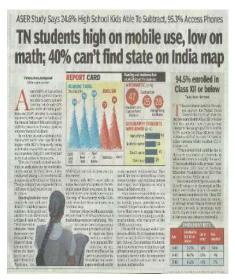
Through this project, students will be able to:

- learn more about the use of mathematics in the daily newspaper.
- change degree Celsius to degree Fahrenheit.
- apply the concept of data interpretation to create a headline.
- apply their creativity and imagination to complete the art work.
- develop critical thinking and problem-solving skills.
- Enhance their vocabulary and mathematical knowledge about the great mathematicians.
- appreciate the use of mathematics in our daily lives.

Numbers of every kind may appear in every edition of your newspaper. Numbers are used to quote prices in ads, to provide page references, to give addresses and telephone contacts, to give directions in recipes, etc. Our world depends on numbers for communication.

Mathematics is used in newspapers in many ways, including:

- Numbers in ads: Newspapers use numbers to quote prices in advertisements.
- Page references: Newspapers use numbers to provide page references.
- Addresses and phone numbers: Newspapers use numbers to provide addresses and phone numbers.
- Discounts: Newspapers use prices and discounts to help readers figure out the percentage off.
- Taxes: Newspapers use GST and other taxes to help readers calculate the total cost of items.
- Promotions: Newspapers use promotions like "buy two and get one free" to help readers understand if they are buying more than they need.
- Image and ad size calculations: Newspaper designers use math to calculate the size of images and ads that will best fit on the page.







Let us design our own Mathematics Newspaper and appreciate the use of mathematics in our daily lives including the daily newspaper!!

- Take a chart paper and use it as the base of your newspaper.
- Think of an innovative name for your mathematics newspaper.
- ➢ Divide the newspaper into 7 different sections as mentioned in the given later part of the project.

Section 1 – MATHEMATICS IN NEWSPAPER

Write five areas where mathematics is being used in any newspaper. Stick appropriate cutouts for the same.

Section 2 – Creating a Maths HEADLINE

Real life data of number of students of Lakshmipat Singhania Academy having their birthdays on different months of the year will be given. Present that data in the form of a BAR GRAPH and create a headline for the same.

Data will be provided on the day of the project.

Section 3 – DISPLAY ADVERTISEMENT

Newspaper ads are a traditional marketing method that can be effective for businesses to reach a large audience. There are many types of advertisements that can appear in a newspaper.

You have been given the responsibility to get a <u>display ad</u> printed in the local newspaper on Lakshmipat Singhania Academy organizing Bagless Days with fun-filled activities!! Use minimum 4 shapes (plane or solid) in the display of your ad along with a catchy tag line. Also find the costing of your ad. Rate will be provided on the day of the project.

Section 4 – WEATHER REPORT

Newspapers use weather reports to inform readers about the weather conditions. Weather reports are important because they can help people plan their activities and make decisions, such as whether to bring an umbrella or what to wear.

The most common units of temperature used to measure weather are Celsius (°C), Fahrenheit (°F), and Kelvin (K):

- Celsius (°C): Part of the metric system, the Celsius scale is commonly used.
- Fahrenheit (°F): Invented by German-Dutch scientist Gabriel Fahrenheit (1686-1736).

In this section you will learn to convert °C to °F. To change °C to °F, use the formula as mentioned below:

$$^{\circ}F = ^{\circ}C \times 1.8 + 32$$

Weather report will be provided on the day of the project.

Section 5 - Select a famous mathematician of your choice. Paste his/ her photograph and write a few lines about him/ her along with some of the achievements.

Section 6 – Find out one new word related to mathematics. Display it this section with its meaning and usage in a sentence.

Section 7 – BRAIN BUSTERS –

Puzzles are a regular feature of any newspaper. Solve the given puzzle to show your mathematical skills. The puzzle will be given on the say of the project.

LEARNING OUTCOME:

At the end of the project, students should be able to make a bar graph, name the units of temperature, a famous mathematician, create an advertisement using mathematical shapes as well as enhance their vocabulary by using a mathematical term.

MATHEMATICS PROJECT GRADING RUBRICS

	4	3	2	1
Maths Content	Demonstrates a clear knowledge and application of maths skills.	Demonstrates a general knowledge and application of maths skills.	Demonstrates limited knowledge and application of maths skills.	Demonstrates no knowledge and application of maths skills.
Data Interpretation	Is able to read and analyze data and can answer precisely.	Is able to read data but cannot analyze the same to answer precisely.	Shows limited knowledge of reading and analyzing data and answering the questions asked.	Is not able to read and analyze data and answer the questions asked.
Art Integration	The concept in the submission is exceptionally creative and well-integrated with art.	The concept in the submission is creative and well-integrated with art.	The concept in the submission shows little creativity and integration with art.	The concept in the submission lacks creativity and integration with art.
Content Accuracy and Research	All facts are accurately presented with good research.	All facts are adequately presented with somewhat good research.	All facts are somewhat accurate with few errors in the research work.	All facts are incorrectly presented with no research work done.
Individual Participation and Involvement	Very good participation in the project. Helps teammates and provides ideas	Adequate participation in the project. Helps teammates and provides ideas	Little participation and involvement in the project.	Lack of participation and involvement in the project.

SUBJECT: EVS

Class: V FULL MARKS: 20

THEME: NEWSPAPER

LEARNING OBJECTIVES

Students will be able to:

- Know and learn the different plants that are used in making newspaper.
- Gain knowledge about the different types of paper and the process how a newspaper is made.
- Appreciate that nowadays newspapers are made from trees that are sustainable and don't deplete the nature of its resources. They also appreciate how newspapers can be recycled to make some other useful things.
- Experiential learning: to make various useful items like pen stand, chalk box, etc from old newspapers.
- Research about the various other items/things that are used to make it
- Integrate the use of scientific principles and the art of making eco-friendly items through this project.

THEME: NEWSPAPER





'The pen is mightier than the sword' and nothing more than a newspaper proves this proverb. A newspaper is a periodically published edition that contains written information about current events, news and articles on various topics. The modern newspaper is a European invention. The oldest direct handwritten news sheets circulated widely in Venice as early as 1566.

Newspapers are a source of current information and news. It acts as a platform for public debate and discussion. It provides entertainment, educational content and supports democracy by holding those in power accountable.

Here is what you will do in this Project, with the above information and a little research on your own:

Your school is holding a science exhibition next month. Class 5 has been given the responsibility for making various article of daily use like pen stand, chalk box, decorative bowls, etc. for the upcoming exhibition. These articles are to be made from old newspapers. The proceedings got from selling these items will be donated to the orphanage.

Q1. Divide your class into 6 groups **A, B, C, D, E and F.** Followings items are to be made using only **old newspapers**, cardboard, glue, scissors and stationery. Some links have been given for your reference. You can use your own creativity to improvise and design your own model.

Group A and B - Pencil stand

Group C and D – Waste basket (small size)

Group E and F – Decorative wall hanging

The links for making the model are given below:

https://www.youtube.com/watch?v=AX-wBHhRjYI

https://www.youtube.com/watch?v=tkvuhtjBWAE

https://www.youtube.com/watch?v=qXTU9qoU1HY

https://www.youtube.com/watch?v=oMWUs6 ekU

https://www.youtube.com/watch?v=IA5v3podPwo

https://www.youtube.com/watch?v=gptcZylCvls



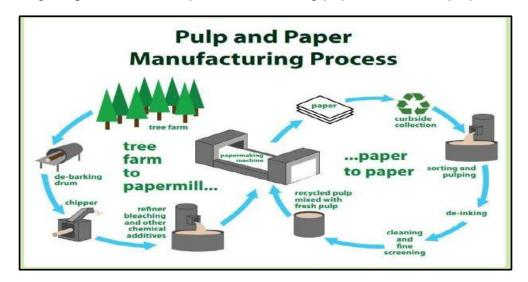


- **Q2.** As old newspapers are being reused for making the items mentioned, design a **suitable caption** on a Fabriano sheet for your stall. (caption to be related to reduce Global warming).
- **Q3.** Many health-related articles are published in newspaper. Find one such health article from any of the well-known newspaper. Cut it out and stick the same in the file

With a little research on your own **answer the following questions:** (You may do this on worksheet/ fabriano sheet. Also, provide a **cover page** for the same. Support your answers with **relevant pictures wherever necessary**)

- **Q4.** Where and when was paper first invented?
- **Q5.** Before the newspaper was invented, what were some of the other materials that were used in ancient India and abroad for broadcasting any news or information? Write the names of any four such materials. Support it with relevant pictures.

Q6. In the figure given below the process of making paper from wood pulp is shown.



- a. Find out and write the names of any four trees that are used to make paper.
- b. Name the main ingredients present in pulp that helps to make paper.

LEARNING OUTCOME

At the end of the project students:

- Should have known and learn the different plants that are used in making newspaper.
- Should have gained knowledge about the different types of paper and the process how a newspaper is made.
- Must appreciate that nowadays newspapers are made from trees that are sustainable and don't deplete the nature of its resources. They also appreciate how newspapers can be recycled to make some other useful things.
- Will acquire experiential learning: to make various useful items like pen stand, chalk box, etc from old newspapers.
- Will be able to research about the various other items/things that are used to make it
- Will be able to integrate the use of scientific principles and the art of making eco-friendly items through this project.

Some internet sites for reference:

https://en.wikipedia.org/wiki/History_of_newspaper_publishing#:~:text=The%20modern%20newspaper%20is%20a,weekly%20in%20Germany%20from%201605.

https://www.aymachinery.com/news/what-kind-of-trees-are-used-to-make-paper.html

https://paper.gatech.edu/sites/default/files/2021-04/History%20of%20Papermaking%20Around%20the%20World.pdf

RUBRICS EVS 5 – OPEN BOOK PROJECT – UT3 (2024-2025)

	4	3	2	1
Content - Accuracy and understanding of the theme	Demonstrates a clear understanding of the theme. The content is concise and accurate.	Demonstrates an adequate understanding of the theme. The content is adequately concise and accurate.	Demonstrates limited understanding of the theme. The content is somewhat accurate.	Demonstrates no understanding of the theme. The content lacks accuracy.
Creativity and Originality - Art integration	The submission reflects originality and is exceptionally creative and well-integrated with Art.	The submission reflects originality to some extent and is adequately creative and integrated with Art.	The submission is somewhat creative and displays little integration with Art. Shows little originality.	The submission lacks creativity and integration with Art. Originality is lacking.
Research Work - Use of technology and media (links provided)	Accessed suggested media and employed technology exceptionally for research work.	Accessed suggested media and employed technology adequately for research work.	Suggested media was somewhat accessed. Research work was inadequate.	Suggested media was not accessed at all. Research work is lacking.
Guidelines followed with timely submission	Guidelines have been strictly followed. The project was submitted on time.	Most of the instructions have been followed. The project was submitted on time.	Followed very few guidelines. The project was submitted beyond time.	Guidelines have not been followed. The project was submitted beyond time.
Overall Presentation – Layout of the project	Presentation includes relevant pictures/drawings to support the content. The presentation is exceptionally attractive and appealing in terms of design, layout and neatness.	Graphics used in the presentation support the content to some extent. The presentation is quite attractive in terms of design, layout and neatness.	Graphics are somewhat related to the content. Some attempt has been made to make the presentation somewhat attractive.	Graphics are not related to the content at all. Little or no effort has been made to make the presentation attractive.

NAME	CLASS SEC.	ROLL	V-SSC/UT-3/2024-25
INAIVIL	CLAJJ JLC.	NOLL	V-33C/ 01-3/202 4 -23

SOCIAL SCIENCE CLASS: V

CLASS: V FULL MARKS: 20

INSTRUCTIONS

• The project consists of four parts – oral, designing of the page, Research work and writing and creativity and presentation.

- Use coloured/ white chart paper, your stationaries and creativity to present your project.
- You can refer to the internet to research and gather information, but you must write the matter in your own words and be creative.
- Support you news with relevant pictures.
- Make sure your project is neat and appealing.

LEARNING OBJECTIVES:

After the completion of the project, students will be able to:

- understand the importance and power of newspaper.
- Know how to layout and design a page of a newspaper
- Learn how an advertisement influence the common people
- Learn how to frame the headlines of important news
- Learn about the special features of the first page of a newspaper

Theme - NEWSPAPER- LSA Student Edition

Newspaper, a publication and form of <u>mass communication</u> and <u>mass media</u> usually issued daily, weekly, or at other regular times that provides <u>news</u>, views, features, weather report and other information of public interest and that often carries **advertising**.



Project to be done in group:

Project to be presented in two half chart paper or one full size chart paper folded and given a look of a newspaper. (Extra pages can be added if required.)

Things to keep in mind while designing your newspaper-

Overall presentation:

Each group has to design and present a **newspaper-student edition** of the day including the weather report illustrated in your own creative way.

<u>Do not forget to mention the date and day of the publication of your newspaper</u> on top.

Skills- Weather report layout and design (illustration) example:



Research work for writing:

- a. Two national news, two international news- based on general awareness/education/ heritage and culture/ geographical features/ natural disasters. (no news on political disputes or movies)
- **b.** Weather report of Kolkata- of the present day and next day (48 hours) with illustration.

NAME	CLASS SEC.	ROLL	V-SSC/UT-3/2024-25
NAIVIE	CLASS SEC.	RULL	V-33C/U1-3/2U24-23

- c. Two school news based on any interesting event- initiative taken by school for community outreach- eg. Mango seeds collection, rice donation, new clothes donation etc; (as a news reporter collect information from teachers, bhaia /didis, or school office -
 - · Which organization came for collection?
 - What are their objectives for collection?
 - What was your collection? etc.
- Achievements-accolades achieved by school (national and international levels)
 in this session.
- d. Two interesting commercial advertisement that gives a positive message for the society. (it can be your own creation too)
- e. Sports news- one national, one international, two school achievements in sports this session.

Support all your news with relevant pictures.

(Go through the school Facebook page / school website for detailed information about school news/ display boards in the lobby of your school. You can also refer to the newspapers which you receive regularly in school.)

Creativity:

- a. Name of the Newspaper (It should be your own creative name)
- b. Page layout
- c. Frame proper headline for each news
- d. Relevant pictures
- e. Presentation and illustration of the weather report.

NAME	CLASS SEC.	ROLL	V-SSC/UT-3/2024-25

LAKSHMIPAT SINGHANIA ACADEMY OPEN BOOK PROJECT RUBRICS CLASS – SSC 5 UNIT TEST- 3 2024-25

Content (written) Excellent research work is done. Specific content. Specific co	Score- Total-	5	4	3	2	1
Presentation is neat. Submission demonstrates a concise and vivid knowledge and understanding of the theme. Thought out of the box for a creative presentation. is neat and has covered all the points mentioned in the project. Submission is on time. Thought out of the box for a creative presentation is neat and has covered all the points while presentation is good, but missed some points while presentation presentation is good, but missed some points while presentation presentation is good, but missed some points while presenting which are of importance. Prompting and guidance is required at times. Submission is on time. Submission is on time. Submission is on time. Submission is on time.	Content	research work is done. Specific	research work is done. Followed all the points mentioned to collect	work and content gathered was satisfactory, but missed some points which are of	content gathered is satisfactory, but missed some points which are of importance. Concept of the theme is not	collection of content and information. Points asked not covered. Concept of the theme is not
		is neat. Submission demonstrates a concise and vivid knowledge and understanding of the theme. Thought out of the box for a creative	presentation is neat and has covered all the points mentioned in the project. Submission is on time. Thought out of the box for a creative	presentation is good, but missed some points while presenting which are of importance. Presentation has scope for improvement. Submission is	presentation is satisfactory, but missed some points while presenting which are of importance. Prompting and guidance is required at times. Submission is	presentation has scope for improvement. Missed some points while presenting which are of importance. Concept of the theme is not clear. Constant prompting and guidance is required. Extra time is given to
Creativity	Creativity	Layout and	Layout and	Layout and	Layout and	Layout and

	1	Т .	T	1	
integration- illustrations, layout	pages were creatively designed. Very much relevant to the theme.	of pages were neat and relevant to the theme. Moderately creative.	pages were satisfactory and not so neat or relevant to the theme. Presentation was untidy.	pages were not so creative or designed as per the required standard. Presentation was untidy.	pages were not creative or designed as per the required standard. Presentation was very untidy.
Skills- Weather report with illustration	The weather report is illustrated very neatly and accurately (compared to other submissions).	The weather report is illustrated neatly and accurately.	The weather report is illustrated but lacks accuracy.	The weather report is illustrated but lacks accuracy and neatness. Pictures to the news are missing/ not relevant.	Illustration of the weather report is incomplete. Some supportive pictures are missing.
Total					
/20					

Computer Education Full Marks: 10

Learning objective:

Class: V

- i. To inculcate the need of digital detox in today's time.
- ii. To make them enthusiastically involved in making a newspaper using any known digital application.
- iii. To develop creativity skill, collaborative mind set, self-management skill and empathy.
- iv. Spend quality time with their friends and family members to gather information required for their newspaper page.

Introduction:

Learners will create a digital newspaper, keeping digital detox as main theme.

A digital detox is a period of time when you intentionally limit or stop using digital devices like smartphones, computers, and social media. The goal is to help anyone recharge and focus on real life.

To Do:

Create a digital newspaper of 3-5 pages, using any application/s taught to you like MS Word/ MS PowerPoint/ 3D Paint etc.

Your newspaper must contain the following:-

i. An innovative name which supports the project theme, date of publication along with the name of the publishers (your names).

It should also have the following pages as suggested below-

ii. <u>Perfect Puzzle</u>- A cross word puzzle or jumble word game, based on 3-4 words relating to activities which readers can enjoy during their digital detox period.

The puzzle will be brought by you in a paper/ notebook and will be created using Table feature of the above mentioned application/s. Relevant image (Only 1) can be downloaded using Internet during project with teacher's permission.

iii. <u>Game Gallery</u> - Information and picture of one game/ sports which you would like to play with your family members instead of watching TV, glued to phone or browsing internet.

The game information will be brought by you in a paper/ notebook and relevant image (Only 1) can be downloaded using Internet during project with teacher's permission.

Guidelines:

- i. It is a digital project and will be done in school.
- ii. Written contents will be brought by the students as guided above. Images will be downloaded using Internet during project under the guidance of their teacher.
- iii. It will be done in a team of two members, consecutive roll number.
- iv. Point ii of To Do to be done by one member, and point iii by another. Decide before hand which members will do which activity and bring materials accordingly.

v. You are advised to spend time with the friends and family members to collect valuable information needed for making this project rather than browsing on the Internet.

Resources:

https://en.wikipedia.org/wiki/Digital_detox

Friends and family members

Learning Outcome:

Students will be able to-

- i. Develop 21st century's design thinking skill.
- ii. Make an awareness among the readers about the importance of digital detox and various simple methods through which it can be achieved.

Marking Scheme Rubrics:

Criteria	Marks: 2.5	Marks: 1.5	Mark: 1
Content	The content effectively	The content somewhat	The content did not
alignmentwith	demonstrates	demonstrates	demonstrate any
Topic	adaptability to the topic	adaptability to the	adaptability to the topic
	provided	topic provided	provided
Appropriateuse of Technical Skill	Reflects the maximum use of application/s to get the desired output	Reflects the use of some features of the application/s to get the desired output	Reflects the use of minimum features of the application/s to get the desired output
Creativity and presentation Skill	Presented a creative and well formatted authentic presentation.	Was able to demonstrate originality in the project with less creativity.	Was able to portray the theme with minimum creativity.
Collaboration	Consistently stays focused on task. Effectively encourages and supports the team members.	Focuses on the task, most of the time. Usually encourages and supports the team members.	Rarely focuses on the task. Let's others do the work and rarely supports the team.

Name:	Sec:	/Roll No	V3RD Lang./ Hindi /2024-25
Class-V			F.M10

Subject-Hindi 3rd language

TOPIC- NEWSPAPER(समाचार पत्र)

LEARNING OBJECTIVES

Upon completion of the project, students would be able to:

- Apply their knowledge of Hindi language to a given task
- Enhance and strengthen their knowledge about the History of Newspaper
- Build collabarative skill and research capacity

NEWSPAPER (समाचार पत्र)

देश विदेश की खबरें पहुँचाने वाले साधन को समाचार पत्र कहते हैं। देश या विदेश में हर दिन होने वाली घटनाओं से समाचार पत्र हमें परिचित करवाता है। यह वह कड़ी है जो हमें दुनिया से जोड़ती है।

- 1. वर्ग पहेली व उससे जुड़ी जानकारियाँ परियोजना कार्य के समय दी जाएगी।
- समाचार पत्र निर्माण कार्य
 - i) विद्यार्थी एक समाचार पत्र के मुख्य पृष्ठ का निर्माण करेंगे।
- ii) समाचार पत्र को एक नाम देंगे।
- iii) खेल जगत से संबंधित एक समाचार लिखेंगे तथा उससे संबंधित चित्र भी चिपकाएँगे।
- iv) एक राजनीतिक समाचार लिखेंगे।

Name: Sec: /Roll No. V3RD Lang./ Hindi /	2024-25
--	---------

v) बच्चों का एक कॉलम बनाएँगे जिसमें कोई कविता या चित्रकला का निर्माण करेंगे।

THE DETAILED INFORMATION OF MAKING A NEWSPAPER FOR COMPLETION OF THE PROJECT IS GIVEN IN THE LINK BELOW:-

https://youtu.be/1hViWLhDBE8

LEARNING OUTCOMES:

इस परियोजना कार्य को करने के पश्चात् बच्चे समाचार पत्र के इतिहास एवं इसके महत्तव से परिचित होंगे। वे हिन्दी वर्णमाला एवं मात्राओं के उचित प्रयोग के बारे में जानेंगे तथा उनमें भाषिक क्षमता और वैचारिक क्षमता का भी विकास होगा।

NAME:	Sec:	Roll No.	V / UNIT TEST 3/THIRD LANGUAGE BENGALI/ 2024-25

Class – V F.M. 10

BENGALI THIRD LANGUAGE

THEME: NEWSPAPER

Through this project, students will be able to:

- · enrich the Bengali vocabulary
- will get acquainted with the different pages of Newspaper

A sports page is the section of a newspaper that covers sports news and events. It can contain written or pictorial information.

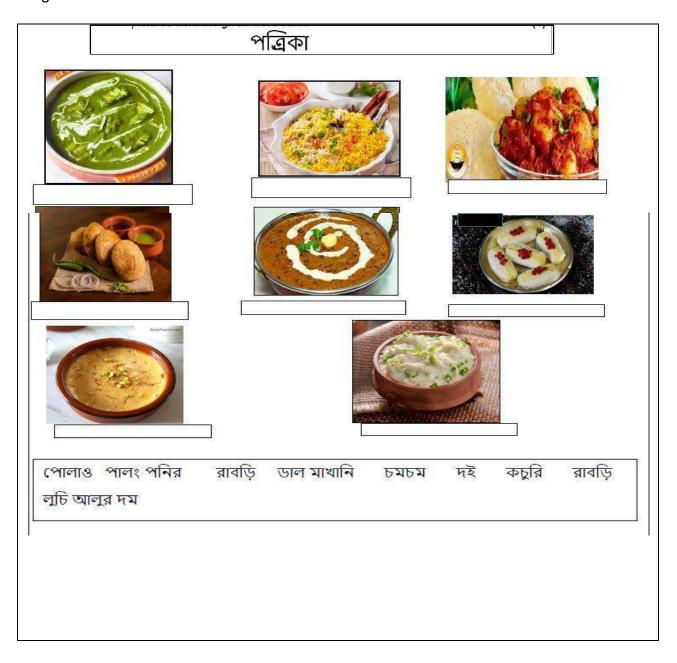
Sports news can cover a variety of sports, including athletics, football, baseball, basketball, volleyball, handball, softball, tennis, table tennis, boxing, swimming, gymnastics, archery, golf, shooting and rowing.

Make a sports page in Bengali with the heading খেলার পাতা। Stick pictures of three famous sports personalities and name the sports in Bengali in which they are famous for. [Pictures of few sports pages has been cited below for your reference]





India_is famous for an array of things, and one of the most important of them is few of the mouthwatering and tempting food of the highly illustrated and exquisite cuisine. A newspaper page on the advertisement of a restaurant has been created by me. You beautify it by pasting the suitable names of the food items below the pictures from the given word bank.



INAIVIE. Sec. RUII NO. V / UNIT TEST 3/ I FIRD LANGUAGE DENGALI/ 2024-7	NAME:	Sec:	Roll No.	V / UNIT TEST 3/THIRD LANGUAGE BENGALI/ 2024-2
---	-------	------	----------	--

Create an advertisement page of a newspaper based on clothing and accessories. Stick any four pictures along with their Bengali names. Write the poem given below in order to make the page attractive.

পুজো এল তাই
ভারি মজা ভাই
নুতন ভূষণ চাই
সবাই মিলে ঘুরতে যাই।।

NAME: Se	: Roll No.	V / UNIT TEST	3/THIRD LA	ANGUAGE BE	NGALI/ 2024-25
----------	------------	---------------	------------	------------	----------------

LEARNING OUTCOME

Children got a fair knowledge of different pages of newspaper. The project has enriched their vocabulary. Advertisement writing has enhanced their vocabulary.

	· · · · · · · · · · · · · · · · · · ·	ing has chilanoca		
Skills	Competency			
	4	3	2	1
Content (2 marks)	All the parameters of the project must be met	Distribution of information in each parameter is not balanced	Not every area of the required subject is mentioned	Incomplete work
Research (2 marks)	The toys of different states reflectetd properly	The toys of different states reflectetd improperly	The information is not supported by authentic document	Project gone in wrong direction
Creativity (2 marks)	Fundamental thinking in keeping with content	Lacks originality even though content is on par	Lack of uniformity in content and nomenclature	No Title
Art Integration (2 marks)	Clean and innovative cover ideas	appropriate cover ideas, inappropriate pictures	appropriate cover ideas missing,	No Cover page or incomplete art presentation
Overall Presentation (2 marks)	Nice, clean presentation	Nice, clean presentation, lack of confidence	Untidy presentation	Spelling errors

CLASS: V

SUBJECT: Sanskrit 3rd Language FULL MARKS: 10

Newspaper

Learning Objectives:

- Knowing the cultural history of Mass media
- Understand the ancient Language
- Creative skill enhancement
- Writing Skill development

Mass media is all types of media collected, which are used in mass communication activities. Broadcasting media, also known as electronic media, transmit their information with the help of electronic devices. One of them is newspaper. In addition to international and national news, every day's newspaper pages contain editorials, sports pages, entertainment pages, recent events, various unknown information. There are also stories, poems, games, puzzles, advertisements, etc. Some additional newspaper booklets are also distributed on special days of the week.

As a part of your Sanskrit Project,

- Design the front page of a Newspaper and make a Game's Corner
- Give a proper Title to the newspaper and make a word search game in Sanskrit as
 a puzzle. You can also add some word games i.e. guess the name, find the word
 from the given pictures etc. You can refer to the given link to understand
 different types of language games/ word grids etc.

https://www.wordgametime.com/games/word-grid

https://wordsearch.io/

https://www.baamboozle.com/game/474916

- Use ½ of a chart paper to make your newspaper model.
- Please note, solutions of your word grids, games to be given at the back of your newspaper model.

Learning Outcome

At the end of the project, students should be able to understand the values and history of the Mass media as well as understand the different aspects of Newspaper. They will also learn to use the language skill in day to day life.

Evaluation Rubrics

Skills	Competency					
	5	4	3	2	1	
Content and overall presentation	All the parameters of the project must be met, Nice, clean presentation	Distribution of information in each parameter is not balanced, Nice, clean presentation, lack of confidence	Not every area of the required subject is mentioned, presentation is untidy	All the required details has not been mentioned or wrong information provided	Incomplete work and spelling errors	
Creativity and Art Integration	Fundamental thinking in keeping with content. Appropriate and innovative Game and nice presentation must be shown	Lacks originality even though content is on par. Nice presentation and innovative games must be there.	Lack of uniformity in content and nomenclature, Model is not neat	Artwork is missing or games have not been presented properly.	No Title, incomplete presentation	